

# Series 1, 3, 4 and VMS manually operated valves

Series 1, 3 and 4: 3/2-, 5/2- and 5/3-way CC, CO; ports G1/8, G1/4 Series VMS: 3/2-way; ports M5, G1/8, G1/4, G3/8, G1/2 and G3/4









Series 3 manual valves (G1/8) and Series 4 (G1/4), 3/2-, 5/2- and 5/3-way, are available with several devices designed to satisfy different needs.

Series 1 is provided with two devices: pushbutton (3/2-way) and lever (3/2 and 5/2-way).

Series VMS valves are 3/2-way slide valves which are available with ports M5, G1/8, G1/4, G3/8, G1/2 and G3/4.

The 3/2-way valves Series 3 and 4 are normally closed when 1 is the inlet and they can also be normally open when 3 is the inlet

Series 3 and 4 5/2-way valves can be supplied via ports 3 and 5 with two different pressures, if a cylinder has to be operated using a delivery pressure which is different from the return pressure.

#### **GENERAL DATA**

Construction Series 3 and 4: spool-type

Series 1: poppet-type

Series VMS: slide

**Function** Series 1, 3 and 4: 3/2 - 5/2 - 5/3 ways CC CO

Series VMS: 3/2-way

Materials aluminium body, stainless steel spool, brass poppet, NBR seals

Ports Series 1, 3 and 4: G1/8, G1/4

Series VMS: M5, G1/8, G1/4, G3/8, G1/2, G3/4

Ambient temperature  $0^{\circ}\text{C} \div 60^{\circ}\text{C}$ Medium temperature  $0^{\circ}\text{C} \div 50^{\circ}\text{C}$ 

Operating pressure see the single models

Fluid Filtered air, without lubrication.

If lubricated air is used, it is recommended to use ISO VG32 oil. Once applied the lubrication should never be interrupted.



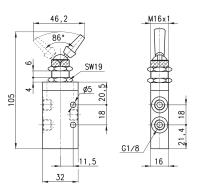
## **SERIES 1, 3, 4 CODING EXAMPLE**

3	3	8	-	900
3	SERIES: 1 3 4			
5	FUNCTION: 3 = 3/2-way NC 5 = 5/2-way 6 = 5/3-way CC 7 = 5/3-way CO			
8	PORTS: 8 = G1/8 4 = G1/4			
900	RESETTING:  895 = pushbutton, monostable, blac 896 = pushbutton, monostable, gree 897 = pushbutton, monostable, red 900 = lever, bistable 905 = lever, monostable 910 = knob, bistable 915 = knob, monostable 935 = digital monostable 975 = palm-switch, monostable, gree 977 = palm-switch, monostable, gree 979 = switch, bistable	ck en		

# Valve Mod. 338-990







Mod.	Operating pressure (bar)	Flow (Nl/min)	Actuating force (N)
338-990	-0.9 ÷ 10	700	18

SERIES 1, 3, 4 AND VMS MANUALLY OPERATED VALVES

## Valve Mod. 358-990





46.2 86° 88° 81 81 82 81 82 81		M16x1
11,5	12 14 4 1 2 VN16	16

Mod.	Operating pressure (bar)	Flow (Nl/min)	Actuating force (N)
358-990	-0.9 ÷ 10	700	18

## Valves Mod. 338-89...



	4		

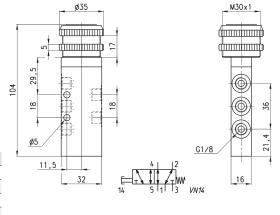
86	\$35	G1/8 81 4.12
	11,5	1(3) 3(1) VN06

Mod.	Operating pressure (bar)	Flow (Nl/min)	Actuating force (N)	Colors
338-895	-0.9 ÷ 10	700	35	Black
338-896	-0.9 ÷ 10	700	35	Green
338-897	-0.9 ÷ 10	700	35	Red

## Valves Mod. 358-89...



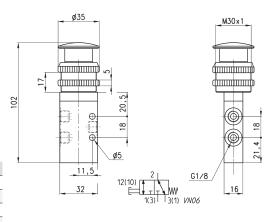
Mod.	Operating pressure (bar)	Flow (Nl/min)	Actuating force (N)	Colors
358-895	-0.9 ÷ 10	700	35	Black
358-896	-0.9 ÷ 10	700	35	Green



## Valves Mod. 338-97...



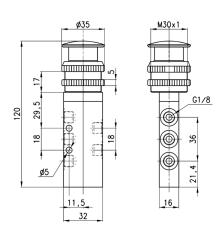
Mod.	Operating pressure (bar)	Flow (Nl/min)	Actuating force (N)	Colors
338-975	-0.9 ÷ 10	700	35	Black
338-976	-0.9 ÷ 10	700	35	Green
338-977	-0.9 ÷ 10	700	35	Red



**C**₹ CAMOZZI

## Valves Mod. 358-97...



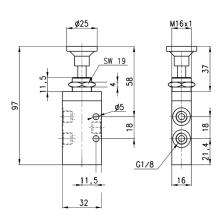




Mod.	Operating pressure (bar)	Flow (Nl/min)	Actuating force (N)	Colors
358-975	-0.9 ÷ 10	700	35	Black
358-976	-0.9 ÷ 10	700	35	Green
358-977	-0.9 ÷ 10	700	35	Red

## Valves Mod. 338-91...



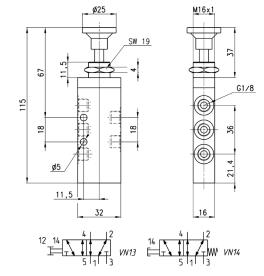




Mod.	Operating pressure (bar)	Flow (Nl/min)	Actuating force (N)	Symbol
338-910	-0.9 ÷ 10	700	6	VN03
338-915	-0.9 ÷ 10	700	35	VN06

## Valves Mod. 358-91...



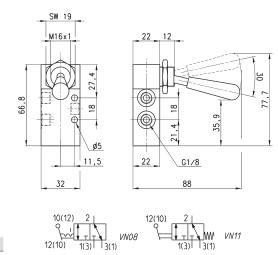


Mod.	Operating pressure (bar)	Flow (Nl/min)	Actuating force (N)	Symbol
358-910	-0.9 ÷ 10	700	6	VN13
358-915	-0.9 ÷ 10	700	35	VN14

SERIES 1, 3, 4 AND VMS MANUALLY OPERATED VALVES

## Valves Mod. 338-90...

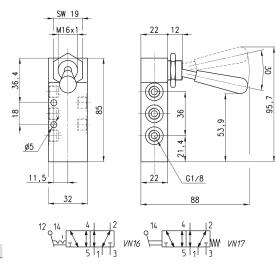




Mod.	Operating pressure (bar)	Flow (Nl/min)	Actuating force (N)	Symbol
338-900	-0.9 ÷ 10	700	5	VN08
338-905	-0.9 ÷ 10	700	22	VN11

# Valves Mod. 358-90...

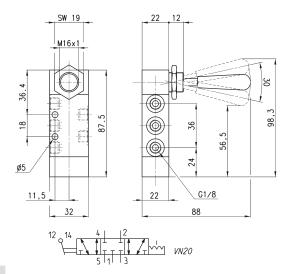




Mod.	Operating pressure (bar)	Flow (Nl/min)	Actuating force (N)	Symbol
358-900	-0.9 ÷ 10	700	5	VN16
358-905	-0.9 ÷ 10	700	22	VN17

## Valve Mod. 368-900



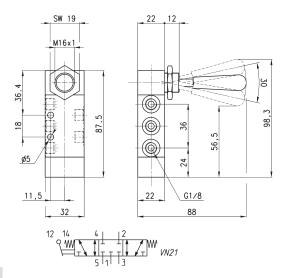


Mod.	Operating pressure (bar)	Flow (Nl/min)	Actuating force (N)
368-900	-0.9 ÷ 10	500	5

**C**₹ CAMOZZI

#### Valve Mod. 368-905

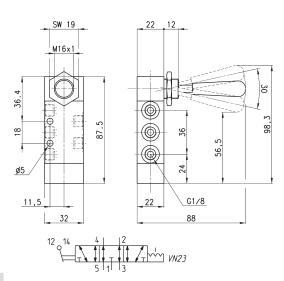




Mod.	Operating pressure (bar)	Flow (Nl/min)	Actuating force (N)
368-905	-0.9 ÷ 10	500	20

# Valve Mod. 378-900

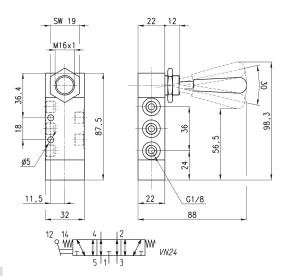




Mod.	Operating pressure (bar)	Flow (Nl/min)	Actuating force (N)
378-900	-0.9 ÷ 10	500	5

## Valve Mod. 378-905



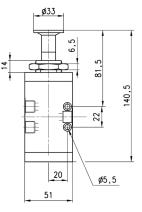


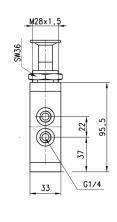
Mod.	Operating pressure (bar)	Flow (Nl/min)	Actuating force (N)
378-905	-0.9 ÷ 10	500	20

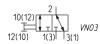


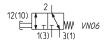
## Valves Mod. 434-91...











Mod.	Operating pressure (bar)	Flow (Nl/min)	Actuating force (N)	Symbol
434-910	-0.9 ÷ 10	1250	10	VN03
434-915	-0.9 ÷ 10	1250	37	VN06

## Valves Mod. 454-91...

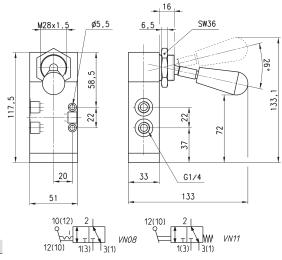


	Ø33	M28×1.5	
92,5	Ø5,5	6.9	14
22 9	090	44	117,5
75		37	Ξ
	51	G1/4 33	'
		14 2 2 VN14	

Mod.	Operating pressure (bar)	Flow (Nl/min)	Actuating force (N)	Symbol
454-910	-0.9 ÷ 10	1250	10	VN13
454-915	-0.9 ÷ 10	1250	37	VN14

## Valves Mod. 434-90...



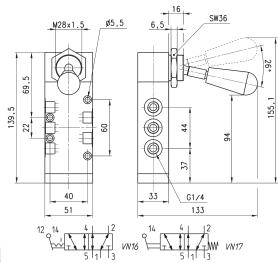


Mod.	Operating pressure (bar)	Flow (Nl/min)	Actuating force (N)	Symbol
434-900	-0.9 ÷ 10	1250	5	VN08
434-905	-0.9 ÷ 10	1250	37	VN11

**C**₹ CAMOZZI

## Valves Mod. 454-90...

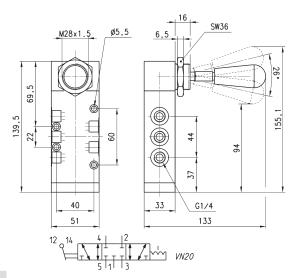




Mod.	Operating pressure (bar)	Flow (Nl/min)	Actuating force (N)	Symbol
454-900	-0.9 ÷ 10	1250	5	VN16
454-905	-0.9 ÷ 10	1250	37	VN17

## Valve Mod. 464-900

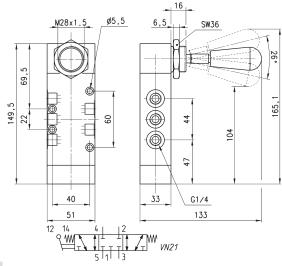




Mod.	Operating pressure (bar)	Flow (Nl/min)	Actuating force (N)
464-900	-0.9 ÷ 10	1250	5

## Valve Mod. 464-905



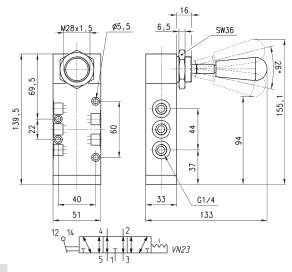


Mod.	Operating pressure (bar)	Flow (Nl/min)	Actuating force (N)
464-905	-0.9 ÷ 10	1250	10



## Valve Mod. 474-900

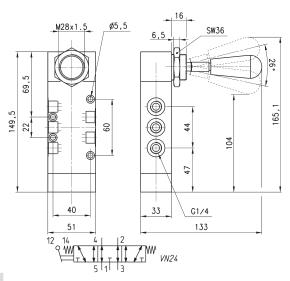




Mod.	Operating pressure (bar)	Flow (Nl/min)	Actuating force (N)
474-900	-0.9 ÷ 10	1250	5

# Valve Mod. 474-905

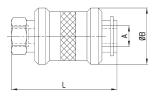




Mod.	Operating pressure (bar)	Flow (Nl/min)	Actuating force (N)
474-905	-0.9 ÷ 10	1250	10

## Series VMS slide valves





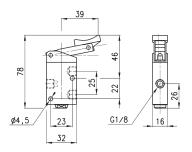
Mod.	А	ØB	L	Flow at 6 bar ΔP 1 (Nl/min) 1-2	Flow at 6 bar ΔP 1 (Nl/min) 2-3	Operating press. (bar)	Operating temp. (°C)
VMS-105-M5	M5	15	33,5	140	145	0 ÷ 15	-10 ÷ 80
VMS-118-1/8	G1/8	25	48	600	740	0 ÷ 15	-10 ÷ 80
VMS-114-1/4	G1/4	30	58	1200	1780	0 ÷ 15	-10 ÷ 80
VMS-138-3/8	G3/8	35	70	2100	1830	0 ÷ 15	-10 ÷ 80
VMS-112-1/2	G1/2	40	80	3350	4030	0 ÷ 15	-10 ÷ 80
VMS-134-3/4	G3/4	49,5	83	5350	5000	0 ÷ 15	-10 ÷ 80



# CAMOZZI Automation

## Valve Mod. 138-935



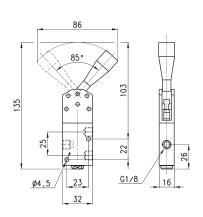




Mod.	Operating pressure (bar)	Flow (Nl/min)	Actuating force (N)
138-935	0 ÷ 10	500	38

# Valve Mod. 138-900



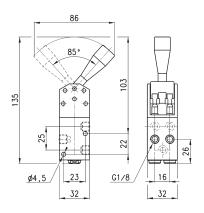




Mod.	Operating pressure (bar)	Flow (Nl/min)	Actuating force (N)
138-900	0 ÷ 10	500	25

## Valve Mod. 158-900





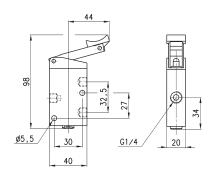


Mod.	Operating pressure (bar)	Flow (Nl/min)	Actuating force (N)
158-900	0 ÷ 10	500	45

SERIES 1, 3, 4 AND VMS MANUALLY OPERATED VALVES

## Valve Mod. 134-935

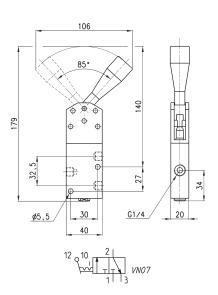




Mod.	Operating pressure (bar)	Flow (Nl/min)	Actuating force (N)
134-935	0 ÷ 10	1250	40

## Valve Mod. 134-900

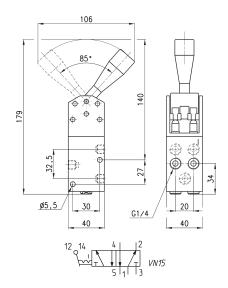




Mod.	Operating pressure (bar)	Flow (Nl/min)	Actuating force (N)
134-900	0 ÷ 10	1250	30

## Valve Mod. 154-900





Mod.	Operating pressure (bar)	Flow (Nl/min)	Actuating force (N)
154-900	0 ÷ 10	1250	55